Pharmaceutical Sciences

Future Journal of

A novel LC-MS method development and validation for the determination of phenyl vinyl sulfone in eletriptan hydrobromide

(2021) 7:22



Indhu Priya Mabbu^{1*}, G. Sumathi² and N. Devanna¹

Mabbu et al. Future Journal of Pharmaceutical Sciences

https://doi.org/10.1186/s43094-020-00175-2

Abstract

Background: The aim of the present method is to develop and validate a specific, sensitive, precise, and accurate liquid chromatography-mass spectrometry (LC-MS) method for the estimation of the phenyl vinyl sulfone in the eletriptan hydrobromide. The effective separation of the phenyl vinyl sulfone was achieved by the Symmetry C18 ($50 \times 4.6 \text{ mm}$, $3.5 \mu\text{m}$) column and a mobile phase composition of 0.1%/v ammonia buffer to methanol (5:95 v/v), using 0.45 ml/min flow rate and 20μ l of injection volume, with methanol used as diluent. The phenyl vinyl sulfone was monitored on atomic pressure chemical ionization mode mass spectrometer with positive polarity mode.

Results: The retention time of phenyl vinyl sulfone was found at 2.13 min. The limit of detection (LOD) and limit of quantification (LOQ) were observed at 1.43 ppm and 4.77 ppm concentration respectively; the linear range was found in the concentration ranges from 4.77 to 27.00 ppm with regression coefficient of 0.9990 and accuracy in the range of 97.50–102.10%. The percentage relative standard deviation (% RSD) for six replicates said to be injections were less than 10%.

Conclusion: The proposed method was validated successfully as per ICH guidelines. Hence, this is employed for the determination of phenyl vinyl sulfone in the eletriptan hydrobromide.

Keywords: Phenyl vinyl sulfone, Eletriptan, Atomic pressure chemical ionization, Limit of detection

Background

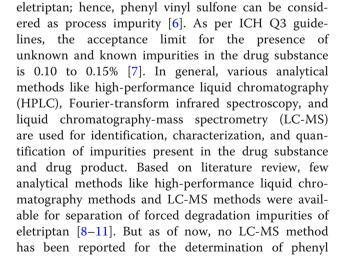
Eletriptan is a selective serotonin receptor agonist, which especially blocks the 5-HT_{1B/1D} receptors [1–3]. It was used as the first line drug of choice for the severe head-ache and migraine. Chemically, eletriptan is 5-[2-(benzenesulfonyl)ethyl]-3-{[(2R)-1-methylpyrrolidin-2-

yl]methyl}-1H-indole [4]. Phenyl vinyl sulfone is used as building blocks in the synthesis of a number of organic substances, involved in polymerization reactions. Chemically, it is ethenyl sulfonyl benzene [5]. Chemical structures of eletriptan and phenyl vinyl sulfone were shown in Fig. 1.

* Correspondence: priyamabbu245@gmail.com

Den Springer Open

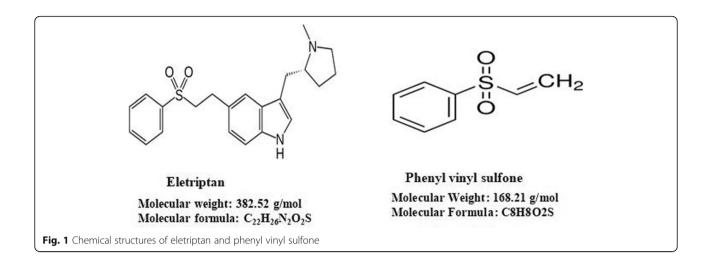
Full list of author information is available at the end of the article



The phenyl vinyl sulfone is used in the synthesis of

© The Author(s). 2021 **Open Access** This article is licensed under a Creative Commons Attribution 4.0 International License, which permits use, sharing, adaptation, distribution and reproduction in any medium or format, as long as you give appropriate credit to the original author(s) and the source, provide a link to the Creative Commons licence, and indicate if changes were made. The images or other third party material in this article are included in the article's Creative Commons licence, unless indicated otherwise in a credit line to the material. If material is not included in the article's Creative Commons licence and your intended use is not permitted by statutory regulation or exceeds the permitted use, you will need to obtain permission directly from the copyright holder. To view a copy of this licence, visit http://creativecommons.org/licenses/by/4.0/.

¹Department of Chemistry, Jawaharlal Nehru Technological University Anantapur, Anantapur, Andhra Pradesh 515002, India



vinyl sulfone in eletriptan hydrobromide. Hence, we aimed to develop a LC-MS method for the determination of phenyl vinyl sulfone in eletriptan hydrobromide.

Methods

The phenyl vinyl sulfone reference standard (claim 99.32%) was procured from Fortune Pharma, Hyderabad, as a gift sample. All HPLC grade solvents were obtained from the Merck India Limited, Mumbai, India. All the solvents and solutions used were filtered through millipore (0.25 μ m) filters.

Optimized LC-MS method conditions

The Waters LC-MS with auto sampling system was used to perform the method. Separation of the phenyl vinyl sulfone was successfully achieved by the Symmetry C18 ($50 \times 4.6 \text{ mm}$, $3.5 \mu\text{m}$) column and a mobile phase composition of 0.1% v/v ammonia buffer to methanol (5:95 v/v), using 0.45 ml/min flow rate and $20 \,\mu\text{l}$ of injection volume, with methanol used as diluent. The temperature maintained in the auto sampler and column was $5 \,^{\circ}\text{C}$ and ambient respectively. MS parameters were mentioned in the Table 1.

Preparation of phenyl vinyl sulfone standard stock solution (1000 ppm)

Two hundred fifty milligrams of phenyl vinyl sulfone standard substance was weighed accurately and transferred into 10 ml volumetric flask and diluted with diluent. The 0.4 ml of above solution was further diluted to 10 ml to get a concentration of 1000 ppm.

Preparation of standard solution (18.0 ppm)

0.36 ml of the standard stock solution was diluted to 20 ml to obtain a standard concentration of 18 ppm.

Preparation of test solution

The test solution accurately weighed about 100.00 mg of the eletriptan test sample and was diluted to 10 ml with diluent.

Method validation

System suitability test

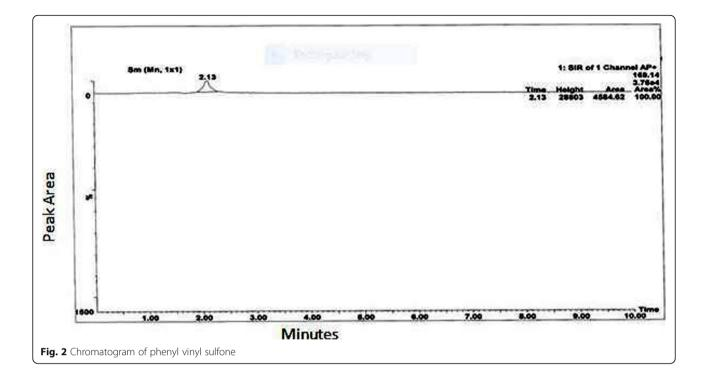
The system suitability of the method was performed by injecting blank solution once and 100% level standard solution of phenyl vinyl sulfone for six times into LC-MS system. The system suitability was confirmed by assessing the % RSD.

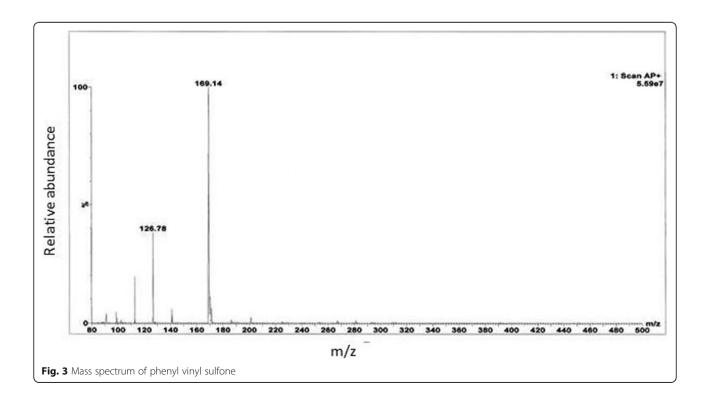
Linearity

The linearity of a method represents the direct proportional relationship between concentration and test result. It was conducted for the phenyl vinyl sulfone in the range of LOQ level (4.767 ppm) to about 150% of limit (27.00 ppm) by injecting each level of concentration two times and plotted a curve between

Table 1 MS parameters

•	
Ionization mode	APCI
Acquisition mode	SIM
Polarity mode	Positive
Ch1	169.14 [M + H] ⁺
Light source temperature	120 °C
Heat block	350 °C
Cone gas flow	50 L/Hr.
Desolvation gas flow	950 L/Hr
Capillary [KV]	3.50 [KV]
Cone [V]	25.00 V
Extractor [V]	3.0 V





average peak area versus concentration in ppm to find out the regression coefficient value.

Accuracy

The accuracy of the method has been done by performing the recovery studies, at LOQ level, 50%, 100%, and 150% level. A known amount of phenyl vinyl sulfone spiked separately to pre-analyzed samples of the mentioned levels. Each spiked level was injected for three times into the LC-MS system and calculated the percent recovery of each level.

Method precision

The method precision was performed by spiking the sample with phenyl vinyl sulfone at 100% of the specified limit with respect to the sample concentration. Six homogenous replicates were injected and calculated the content of phenyl vinyl sulfone to determine the % RSD.

Intermediate precision

The intermediate precision was performed by spiking the sample with phenyl vinyl sulfone at 100% of the specified limit with respect to the sample concentration in six preparations. The intermediate precision study was carried out on different days with different analysts. We calculated the content of phenyl vinyl sulfone in spiked preparations and determined the % RSD.

Sensitivity (LOD and LOQ)

Limit of detection (LOD) and limit of quantification (LOQ) of the analytical method were determined by using signal to noise ratio. The LOD solution was prepared in such a way to obtain the S/N ratio is about 3:1 to 5:1. Based on the concentration of LOD, the LOQ solution was prepared (3 times to LOD concentration) to obtain the signal to noise ratio of about 10:1 to 15:1.

Injection no.	Peak area of phenyl vinyl sulfone	
1	4665.99	
2	4663.07	
3	4560.94	
4	4740.70	
5	4584.62	
6	4624.78	
Average	4640.02	
*% RSD	1.39	

Table 2 System suitability results of phenyl vinyl sulfone

*% RSD percentage relative standard deviation

Results

Initially, the solubility of the phenyl vinyl sulfone was checked in various solvents. It was found that phenyl vinyl sulfone was slightly soluble in methanol and water.

Method optimization

The optimized LC-MS method was achieved by using trial and error methods. After several trails, an efficient method was obtained by the Symmetry C18 (50 × 4.6 mm, 3.5 µm) column and a mobile phase composition of 0.1%v/v ammonia buffer to methanol (5:95 v/v), using 0.45 ml/min flow rate and 20 µl of injection volume, with methanol used as diluent. The temperature maintained in the auto sampler and column was 5 °C and ambient respectively. The phenyl vinyl sulfone in the optimized chromatogram was eluted at 2.13 min (Fig. 2) and molecular ion and base peak at 169.14 in mass spectrum (Fig. 3).

Method validation

The developed method was validated as per Q2 specifications of the ICH guidelines.

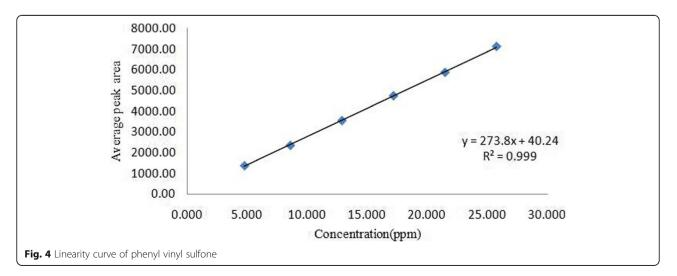


 Table 3 Linearity for phenyl vinyl sulfone

 Level
 Concentration (ppm)
 Area of phenyl vinyl sulfone

Level	concentration (ppin)	Area of phenyl villyr sullone
LOQ	4.767	1380.85
50	9.00	2358.16
75	13.50	3555.80
100	18.00	4747.76
125	22.50	5878.87
150	27.00	7121.44
Regressio	on coefficient (R ²)	0.9990

 R^2 value within the acceptance limit that is not less than 0.9, not more than 1

System suitability

The system suitability of the developed method was confirmed by evaluating the typical system suitability parameters of the 100% level concentration including % RSD. The results (Table 2) satisfied the acceptance criteria.

Linearity

The linearity of the present method was done for phenyl vinyl sulfone in the range of LOQ level to about 150% of limit. The regression coefficient (\mathbb{R}^2) value was calculated from the calibration curve, which was constructed by plotting between obtained peak area and concentrations.

 R^2 value of the calibration curve was 0.9990. The results are shown in Fig. 4 and Table 3 respectively.

Accuracy

The percentage recovery of phenyl vinyl sulfone from the different levels of spiked sample solutions was in the range of 97.50–102.10% (Table 4) which indicates that accuracy of the proposed method was very accurate and

Table 4 Accuracy results of phenyl vinyl sulfone

Accuracy levels	No. of preparations	Peak area of phenyl vinyl sulfone	% recovery of phenyl vinyl sulfone
QL	1	1380.02	101.00
	2	1346.10	99.00
	3	1383.94	102.10
50%	1	2388.88	103.00
	2	2267.30	97.50
	3	2304.20	98.70
100%	1	4220.62	91.00
	2	4218.18	91.50
	3	4350.34	93.90
150%	1	6354.86	90.90
	2	6499.08	92.80
	3	6114.37	87.50

QL quantitative limit

the results were lied within the acceptance limits (\pm 25%) of the ICH guidelines.

Precision

The % RSD values for method precision and intermediate precision of the phenyl vinyl sulfone were found to 1.88 and 1.91 for the 100% level concentration (17.161 ppm) precision respectively (Table 5). The lower values (\leq 10) of both precisions represents that the method has good precision.

Sensitivity

The LOD and LOQ of the phenyl vinyl sulfone were found to be 1.43 ppm and 4.77 ppm, respectively, which indicates that the method has good sensitivity. Table 6 shows the LOD and LOQ results of the phenyl vinyl sulfone.

Discussion

As per extensive literature review, as of now, no analytical method has been reported for the estimation of phenyl vinyl sulfone in eletriptan hydrobromide. Among the various analytical techniques, the LC-MS method is a proficient and insightful technique to separate, identify, and quantify the impurities of the drug substance and drug product [8]. Few analytical methods were reported for the estimation of related substances and degradants of eletriptan hydrobromide [8-11]. During the synthesis of the eletriptan hydrobromide, polyvinyl sulfone has the possibility to exist as process impurity. The developed LC-MS method was highly effective to separate, identify, and quantify the polyvinyl sulfone. The current method has good sensitivity with a detection level of 1.43 ppm of polyvinyl sulfone with high specificity. A simple solvent system of 0.1%v/v ammonia buffer to methanol (5:95 v/

Table 5 Summary	of results for	method	precision a	and
intermediate precis	sion			

No. of	Peak area of phenyl vinyl sulfone (100%leve		
preparations	Method precision	Intermediate precision	
1	4220.62	4210.62	
2	4218.18	4218.18	
3	4350.34	4340.34	
4	4157.12	4137.12	
5	4183.75	4283.75	
6	4134.87	4134.87	
Average	4210.81	4220.81	
Standard deviation	76.15	80.93	
*% RSD	1.88	1.91	

*% RSD percentage relative standard deviation

Parameter	Signal to noise ratio (S/N)	Concentration (ppm)
LOD	3.71	1.43
LOQ	14.19	4.77

Table 6 LOD and LOQ results of the phenyl vinyl sulfone

v) represents the cost effectiveness of the method. Rapid analysis of eletriptan hydrobromide samples can be done for estimation of phenyl vinyl sulfone.

Conclusion

A specific and sensitive LC-MS method was developed for the determination of the content of the phenyl vinyl sulfone in eletriptan hydrobromide pure and pharmaceutical dosage form. The proposed method has very good sensitivity, accuracy, and specificity. Hence, this method has intended use in the process chemistry department and quality control department to identify and quantify the phenyl vinyl sulfone impurity in eletriptan hydrobromide.

Abbreviations

ICH: International Council for Harmonization; HPLC: High-performance liquid chromatography; RT: Retention time

Acknowledgements

The authors are also thankful to the Department of Chemistry, JNT University, Ananthapur, India, for encouragement.

Authors' contributions

IM, SG, and DN contributed equally in the design of the work, acquisition and interpretation of data, and manuscript preparation. All authors have read and approved the manuscript.

Funding

It is self-financed; no funding was sponsored from any organization, funding agency, and non -profit research bodies.

Availability of data and materials

All data and material should be available upon request.

Ethics approval and consent to participate No animal and human subjects were used in this study.

Consent for publication

Not applicable.

Competing interests

The authors declare that there is no conflict of interest.

Author details

¹Department of Chemistry, Jawaharlal Nehru Technological University Anantapur, Anantapur, Andhra Pradesh 515002, India. ²Department of Chemistry, Anantha Lakshmi Institute of Technology and Sciences, Anantapur, Andhra Pradesh 515002, India.

Received: 3 August 2020 Accepted: 29 December 2020 Published online: 14 January 2021

References

- Derry S, Moore RA, Mcquay HJ (2010) Eletriptan for acute migraine headaches in adults. Cochrane Database Syst Rev 4
- Sandrini G, Perrotta A, Nappi G (2006) Eletriptan: a review and new perspectives. Expert Rev Neurother 6:1413–1421

- Takiya L, Piccininni LC, Kamath V (2006) Safety and efficacy of eletriptan in the treatment of acute migraine. Pharmacother J Hum Pharmacol Drug Ther 26:115–128
- Pubchem, Eletriptan. Https://Pubchem.Ncbi.Nlm.Nih.Gov/Compound/77993 (Accessed 24 Apr 2020).
- Pubchem, Phenyl vinyl sulfone. Https://Pubchem.Ncbi.Nlm.Nih.Gov/ Compound/79664 (Accessed 24 Apr 2020).
- Madasu SB, Vekariya NA, Kiran MN, Gupta B, Islam A, Douglas PS, Babu KR (2012) Synthesis of compounds related to the anti-migraine drug eletriptan hydrobromide. Beilstein J Org Chem 8:1400–1405
- Q3a(R) Impurities in new drug substances, FDA. Https://Www.Fda.Gov/ Regulatory-Information/Search-Fda-Guidance-Documents/Q3ar-Impurities-New-Drug-Substances (Accessed 25 Apr 2020).
- Singh PK, Dinda SC (2013) Development and validation of a stability indicating RP-HPLC method for determination of eletriptan in eletriptan hydrobromide orally disintegrating tablets. Int Res J Pharm 4:179–182
- Jocić B, Zečević M, Živanović L, Protić A, Jadranin M, Vajs V (2009) Study of forced degradation behavior of eletriptan hydrobromide by LC and LC–MS and development of stability-indicating method. J Pharm Biomed Anal 50: 622–629
- Rao PVSRM, Babu RK, Murthy CHVR, Acharyulu MLN (2016) Analytical application of E.B.T in spectrophotometric determination of eletriptan hydrobromide. Innovare J Sci 5:538–540
- Rambabu CH, Venugopal V, Ramu G, Bikshan A (2012) An isocratic reverse phase HPLC method development for the determination of eletriptan hydrobromide in pure and pharmaceutical formulations. Int J Pharm Tech. Res 4:1504–1507

Publisher's Note

Springer Nature remains neutral with regard to jurisdictional claims in published maps and institutional affiliations.

Submit your manuscript to a SpringerOpen∂ journal and benefit from:

- Convenient online submission
- ► Rigorous peer review
- Open access: articles freely available online
- High visibility within the field
- Retaining the copyright to your article

Submit your next manuscript at ► springeropen.com